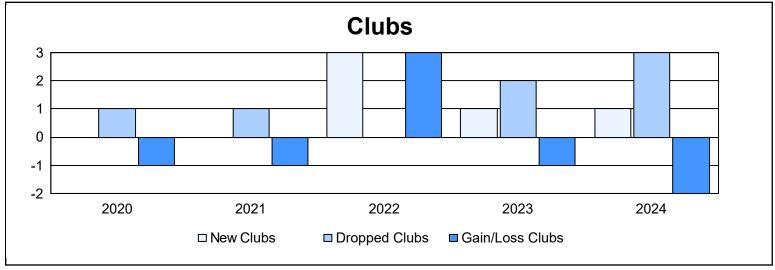
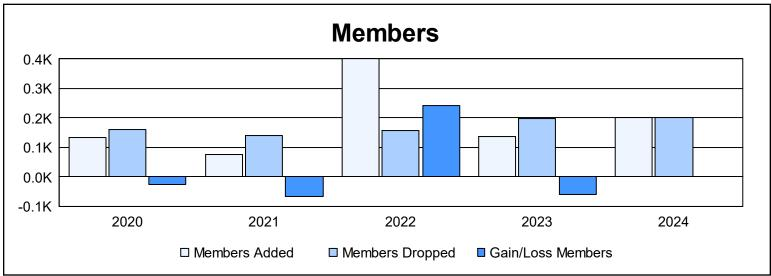
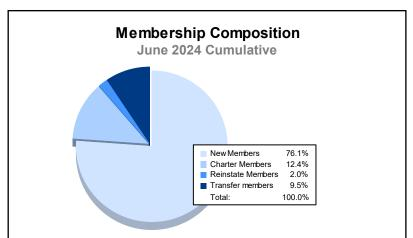
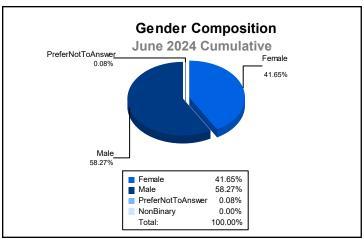
District 20 K2 As of June 2024 Cumulative

Year	New Clubs	Dropped Clubs	Gain/ Loss Clubs	New Members	Charter Members	Reinstate Members	Transfer Members	Total Member Added	Total Members Dropped	Gain/ Loss Members
2019-2020	0	1	-1	100	20	5	10	135	160	-25
2020-2021	0	1	-1	64	1	6	4	75	141	-66
2021-2022	3	0	3	287	79	27	7	400	158	242
2022-2023	1	2	-1	102	29	4	3	138	198	-60
2023-2024	1	3	-2	153	25	4	19	201	201	0
Average	1	1	0	141	31	9	9	190	172	18









MBR0065 Page 2 of 2 9/11/2024 1:35:41PM